

# **ADX Ergonomic Infinity 24 Gaming Chair**

INSTRUCTION MANUAL

ADXERGOI24



## **Safety Warnings**

Read all the instructions carefully before using the unit and keep them for future reference. Retain the manual. If you pass the unit onto a third party, make sure to include this safety and the instruction manual.


#### **⚠** Caution!

- After unpacking, make sure the product is complete and undamaged.
- Keep all packaging material (plastic bags, polystyrene foam) out of reach of children.
- Use the product on a flat surface.
- · Do not use the product in case of obvious damage.

#### **⚠** Warnings!

- · Only use this product when fully assembled.
- · Assembly only by adults.
- · Do not overload your chair.
- Incorrect assembly can result in severe personal injury and property damage.
- Do not tilt the chair or lean over the sides always ensure all casters are firmly placed on a level surface.
- · Children should not play with the chair.
- · Do not sit on the armrests.
- Do not lean over the armrests. This could cause the product to become unbalanced and result in injury.
- · Always use the chair on a flat, stable surface to prevent injury.
- · Do not use on slippery floor.
- · Do not stand on the chair.
- If the damaged product is irreparable please dispose of the product. Using a damaged product
  may lead to personal injury.
- This product is intended for indoor household use.
- Do not try to replace or repair the gas lift.
- Do not put your fingers into the gaps of revolving parts.
- Fastening parts and wearing parts should regularly be checked for tightness and abrasion.
- To clean the unit, wipe the surface with a slightly moist, lint-free cloth.
- Do not use any cleaning fluids containing alcohol, ammonia or abrasives.
- Keep the original packaging for any future transporting requirements.
- Instruction manual needs to be kept for further inquires and references.
- · Refer to the instruction manual for safe assembling.
- Danger might occur due to wrong assembling.
- · Do not leave your child unsupervised.

## CUSTOMER HELPLINE (UK Customers Only) 0344 561 1234















**C** × 1



**D** × 1



**E** × 1











1 × 1



①×1

















 $\mathbb{N} \times 1$ 





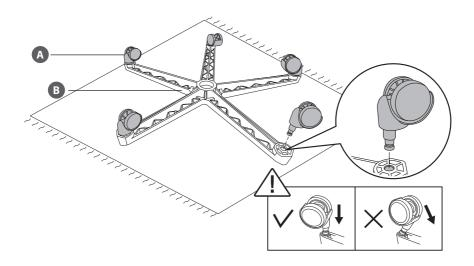


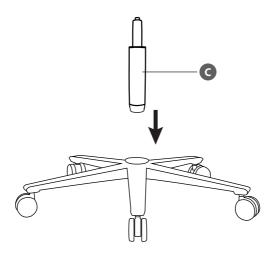


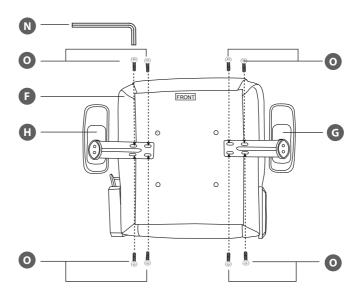


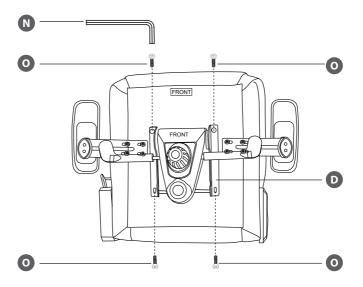






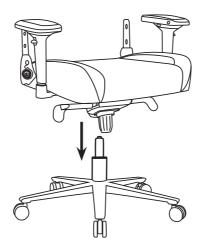


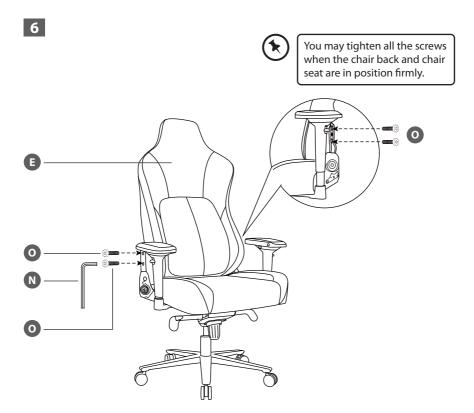




**(** 

Do not overtighten the screws during step 3 and 4.













## **Armrest Adjustments**

#### **Swivel**



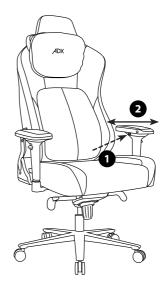
**Height Adjustment** 



**Backward and Forward** 



Side-to-Side

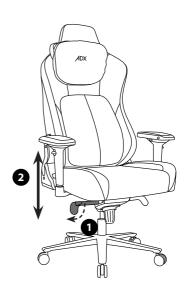


## **Seat Position Adjustments**

## **Back Tilting**



## **Height Adjustment**



## **Seat Tilting**



#### Currys.co.uk

#### All the support you need.

Whether it's a tech emergency or you need plain good advice, we're always on hand to help. UK: 0344 561 1234 IRE: 0818 810575

Visit Partmaster.co.uk today for the easiest way to buy electrical spares and accessories. With over 1 million spares and accessories available we can deliver direct to your door the very next day. Visit **www.partmaster.co.uk** or call **0344 800 3456** (UK customers only). Calls charged at National Rate.

Currys Group Limited (co. no. 504877) 1 Portal Way, London, W3 6RS, UK

#### **EU Representative**

Currys Ireland Limited (259460) 3rd Floor Office Suite Omni Park SC, Santry, Dublin 9, Republic of Ireland